### CITY OF TAKOMA PARK

**Community Budget Forum** 

November 12, 2024

# Community Budget Forum

Panel: Robert DiSpirito, City Manager; Susan Cheung, Finance Director; Ron Kawaley, Budget and Accounting Manager; David Eubanks, Deputy City Manager



# **Tonight's Goals**

- Sharing information about the budget
- Public Engagement Your Questions, Ideas, Input
- Community Budget Survey



### Public Forum Goals

## **Annual Budget Process - Overview**

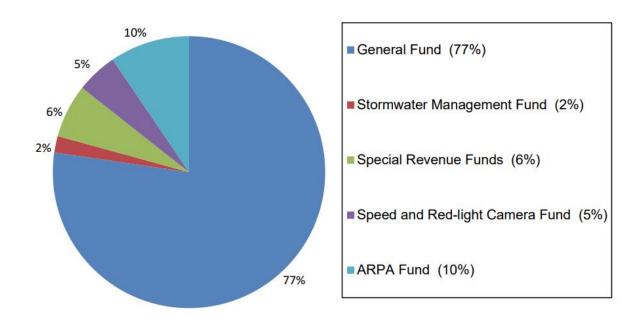
- Fiscal Year July 1 June 30
- Key dates

Annual Budget Process -Overview

- October 16-December 2– Community Budget Survey Open to Public
- December Council sets annual budget goals & priorities
- Jan-March City Manager & Senior Leadership builds budget (talk about efficiencies & employee engagement)
- Mid-February Constant Yield Rate from County
- March City Manager presents draft budget to Mayor & Council
- March- Department presentations
- April Public hearings, work sessions, and budget reconciliations
- May Council adopts budget & sets tax rates

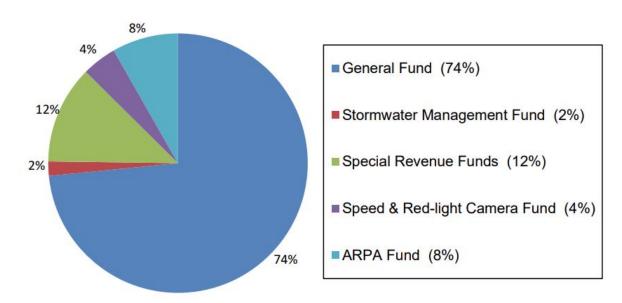
### Budget Combined Revenues by Fund

TOTAL	\$39,579,982
General Fund (77%)	\$30,600,254
Stormwater Management Fund (2%)	\$775,000
Special Revenue Funds (6%)	\$2,520,695
Speed and Red-light Camera Fund (5%)	\$1,932,000
ARPA Fund (10%)	\$3,752,033



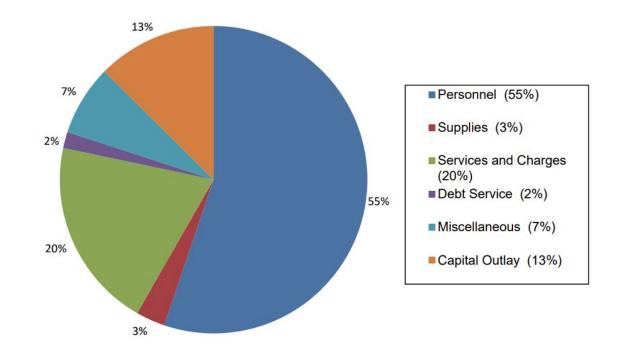
### Budget Combined Expenditure s by Fund

TOTAL	\$43,675,888
General Fund (74%)	\$32,069,917
Stormwater Management Fund (2%)	\$779,040
Special Revenue Funds (12%)	\$5,334,456
Speed and Red-light Camera Fund (4%)	\$1,890,442
ARPA Fund (8%)	\$3,602,033



### Budget Combined Expenditures by Type

Total	\$43,675,888
Personnel (55%)	\$24,116,506
Supplies (3%)	\$1,338,436
Services and Charges (20%)	\$8,753,602
Debt Service (2%)	\$739,885
Miscellaneous (7%)	\$3,237,023
Capital Outlay (13%)	\$5,490,436



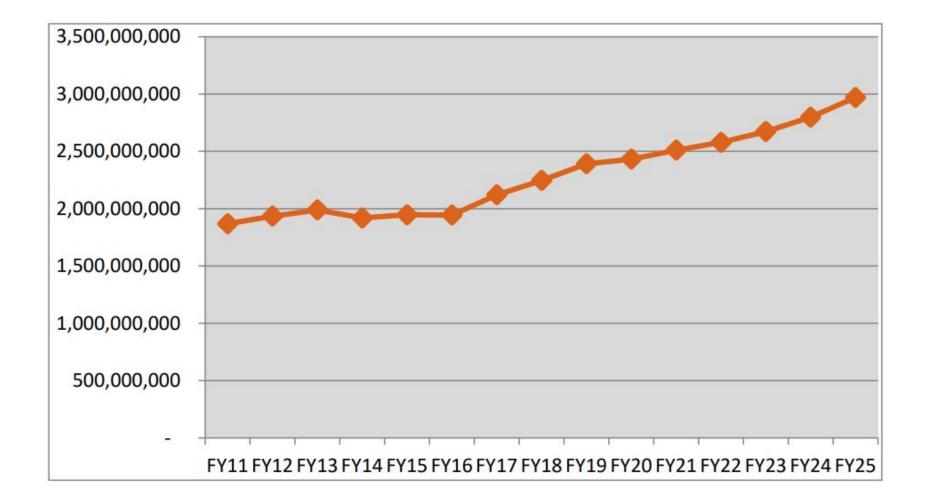
All real property within the corporate limits of Takoma Park is subject to real property tax. The State Department of Assessments and Taxation (SDAT) reassesses real property every three years, and tax bills are based on those assessments. Increases in assessed value are phased in over a three-year period; increases are capped at ten percent per year, even if that takes more than three years.

Pursuant to Maryland law, the constant yield tax (CYT) rate is calculated by the SDAT for each taxing authority. It represents the property tax rate that will generate the same amount of revenue generated during the previous year. As assessments increase, the CYT rate decreases. When a taxing authority plans to impose a tax rate that is higher than the CYT rate, it must advertise the increase and hold a public hearing. The City Council sets the tax rate. The tax rate for FY25 is \$0.5522 per \$100 of assessed valuation.

	Actual	Adjusted	Adopted							
	2016	2017	2018	2019	2020	2021	2022	2023	2024	2025
Real Property (\$)	11,516,876	11,998,604	12,094,212	12,621,745	13,132,607	13,525,670	13,851,969	14,437,412	15,454,894	16,401,186
Real Property tax rate	0.5850	0.5675	0.5348	0.5291	0.5397	0.5397	0.5397	0.5397	0.5522	0.5522

General Fund Revenues-Supplemental Information *Real Property Tax*  The chart below tracks the total value of real estate property that the city levies real property tax on from FY11 to FY25.

Assessed Value of Real Property



# Real Property Revenue FY2016-2025

2020

2021

ACTUAL ACTUAL ACTUAL ACTUAL ACTUAL ACTUAL ACTUAL ACTUAL ADJUSTED ADOPTED

2022

2023

2024

2025

2018

2019

### General Fund Revenues-Supplemental Information

6,000,000 4,000,000 2,000,000

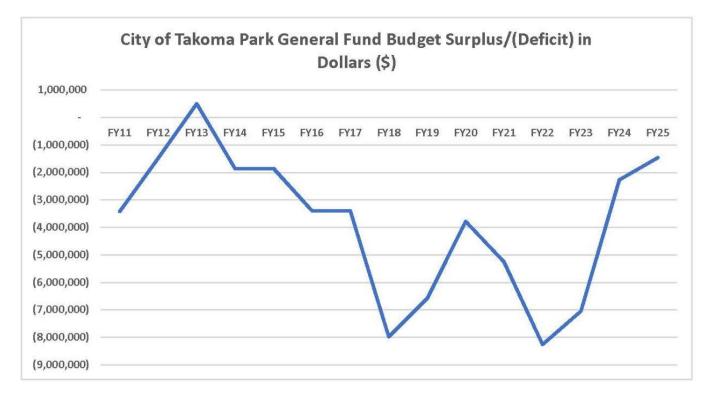
2016

2017

### 9 City of Takoma Park

### Budget Structural Deficit

Fiscal Year	City of Takoma Park General Fund Budget Surplus/(Deficit) in Dollars (\$)
FY11	(3,417,180)
FY12	(1,491,734)
FY13	499,560
FY14	(1,864,485)
FY15	(1,855,425)
FY16	(3,398,312)
FY17	(3,398,312)
FY18	(7,979,987)
FY19	(6,586,428)
FY20	(3,787,556)
FY21	(5,262,511)
FY22	(8,261,975)
FY23	(7,048,409)
FY24	(2,272,542)
FY25	(1,469,663)



# **Forecasting FY26 – Challenges & Opportunities**

- Structural deficit (every year since 2014)
- Inflation & Cost of Living (increasing)
- Other revenue funds:
  - Cable grant (declining)
  - Stormwater (underfunded in relation to desired projects)
  - Speed camera fund (declining)
  - Red light camera fund (new but unproven)
  - ARPA (funds nearly depleted)
  - State Highway User Revenue (potentially at risk)
  - Economic base constraints

# Forecasting FY26

### Complete the Takoma Park Community Survey- FY 2026 Budget Feedback

Paper Copies Available in the November Newsletter

Communit y Budget Survey





### ★ MARYLAND ★

### CITY OF TAKOMA PARK